
CHRIMINER RATIOSE REPORTED



DEPARTMENT OF LABORATORY MEDICINE

11/2, Old Palasia, Greater Kailash Road, Indore - 452 018 (M.P.) Ph.: 0731-6633333, 4051160, 2491160

Fax: +91-731-4043929 e-mail: data@gkh.co.in Website: www.gkh.co.in



GREATER KAILASH HOSPITA

Haematology:-

- Accurate cell counts with automated cell counter
- 20 parameters reported in CBC
- Differential WBC reported in % as well as absolute numbers.
- · All CBC cross checked with smears
- Daily QC (Quality Control) of all parameters
- Age & Sex-matched reference ranges given to facilitate interpretation.
- Automated coagulometer for precise monitoring of anticoagulant therapy.

Biochemistry:-

 Automated random access dry chemistry analyser for utmost precision & accuracy of biochemical analyses.



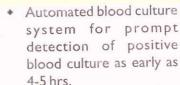
- Blood Gas & Electrolyte

 analyser for instant metabolic & respiratory parameters.
- GFR reported with S. Creatinine to facilitate detection of significant renal impairment with normal S. creatinine values.
- Regular QC (Quality Control) check for all biochemical parameters to validate all results.

Immunology:-

 Automated immunoanalyser for Hormones, Drugs & Viral markers.

Microbiology:-

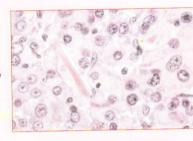




- Automated Bacterial identification & MIC testing system for precise identification of bacteria from culture & their antibiotic susceptibility by MIC testing.
- Anaerobic culture
- Fungal culture identification & susceptibility testing.
- TB Culture & Sensitivity by automated system and identification by molecular methods.
- Microbiological safety cabinet & CO2 incubator for inoculation & incubation of cultures for maximum yield.
- Sensitivity reporting as per current CLSI guidelines.

Histopathology:-

(State of Art, all imported, automated instruments)



- Automated system include Tissue processing and Microtome.
- Frozen section (cryostat) system for urgent reporting of Histopathology specimen.
- Special staining procedures.
- Special centrifuges for cytology specimen to get maximum yield (cell-button studies)
- Reports along with micro-photographs.
- Immuno histo chemistry reporting soon.



- ☐ Reliability & Efficiency at its best.
- □ Fully computerized lab to avoid any manual errors.
- ☐ Quality control of all laboratory procedures.
- □ Lab results validated by external Quality Assessment program from reputed institutions.
- ☐ Efficient technologist staff supervised by experienced pathologists for each procedure.
- ☐ Useful interpretive remarks with all reports as per current international practice guidelines.

GREATER KAILASH HOSPITAL

